

	DIMENSIONS						
No. OF PINS	А	В	С	D	E	F	
50	1.988 [50.50]	1.594 [40.50]	0.422 [10.71]	0.498 [12.65]	0.354 [9.00] - 0.433 [11.00]	1.445 [36.70]	
68	2.409 [61.20]	2.020 [51.30]	0.421 [10.70]	0.480 [12.20]	0.433 [11.00] - 0.551 [14.00]	1.453 [36.90]	
	ALL TOLERANCES = ±0.012 [0.30]					,	

MATERIAL:

BACK SHELL: ZINC PLATED NICKEL OVER COPPER JACKSCREWS: STEEL, NICKEL PLATED OVER COPPER SCREWS: STEEL, NICKEL PLATED OVER COPPER

CLAMP: STEEL, NICKEL PLATED

KIT INCLUDES:

2-BACK SHELL HALVES
1-STRAIN RELIEF CLAMP
1-CONNECTOR (SOLDER LATCH)
2-STRAIN RELIEF SCREWS
(FLAT HEAD M2.6)
2-BACK SHELL SCREWS
(FLAT HEAD M2.6)
2-SPRING CLIPS

PART NUMBER 988-YYY-130L121 SERIES **POSITIONS** 050 068 **CONTACTS** SOLDER MATERIAL 30 = DIE CAST (NICKEL) RoHS COMPLIANT L = LOW TEMP. PROCESS COLOR 12 = METAL(IZED) PUT-UP 1 = KIT

BACK SHELL KIT

ROHS COMPLIANT



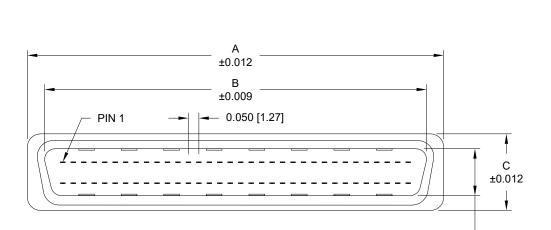
THESE DRAWINGS AND SPECIFICATIONS ARE THE PROPERTY OF NorComp AND SHALL NOT BE REPRODUCED, COPIED OR USED AS THE BASIS FOR THE MANUFACTURE OR SALE OF APPARATUS WITHOUT WRITTEN PERMISSION.

DRAWN: C. SMITH

DATE: 04/18/2008 UNITS = INCHES [MM] DO NOT SCALE FROM DRAWING



SCALE:	SHEET		OF			REV
NTS		1		3		7
DWG NO.	988-Y	ΥY	-13	OI 1	21	



DESCRIPTION: CONNECTOR FOR 988 SERIES BACK SHELL KIT



MATERIALS:

HOUSING: THERMOPLASTIC, BLACK PBT UL94V-0

CONTACTS: PHOSPHOR BRONZE

5u" GOLD MATING AREA

100u" MIN TIN SOLDER AREA

FRONT SHELL: STEEL, NICKEL PLATED OVER COPPER

ELECTRICAL:

RATED CURRENT: 0.5A
DIELECTRIC WITHSTANDING: 500VAC

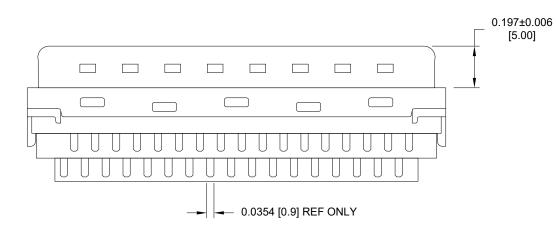
INSULATION RESISTANCE: 500 MOhms MIN. CONTACT RESISTANCE: 35 mOhms MAX.

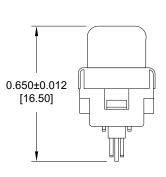
ENVIRONMENT:

OPERATING TEMPERATURE: -40°C TO +85°C

MAX RECOMMEND WIRE AWG: 22 AWG

	DIMENSIONS					
No. OF PINS	Α	В	С			
50	1.545 [39.30]	1.372 [34.85]	0.366 [9.30]			
68	1.996 [50.70]	1.825 [46.35]	0.366 [9.30]			





ROHS COMPLIANT

例

THESE DRAWINGS AND SPECIFICATIONS ARE THE PROPERTY OF NorComp AND SHALL NOT BE REPRODUCED, COPIED OR USED AS THE BASIS FOR THE MANUFACTURE OR SALE OF APPARATUS WITHOUT WRITTEN PERMISSION.

DRAWN: C. SMITH

DATE:

04/18/2008

0.225 [5.70]

UNITS = INCHES [MM] DO NOT

DO NOT SGALE FROM DRAWING



CALE:	SHEET		OF			REV
NTS		2		3		7
WG NO.			404		404	

^{3 NO.} 988-YYY-130L121

