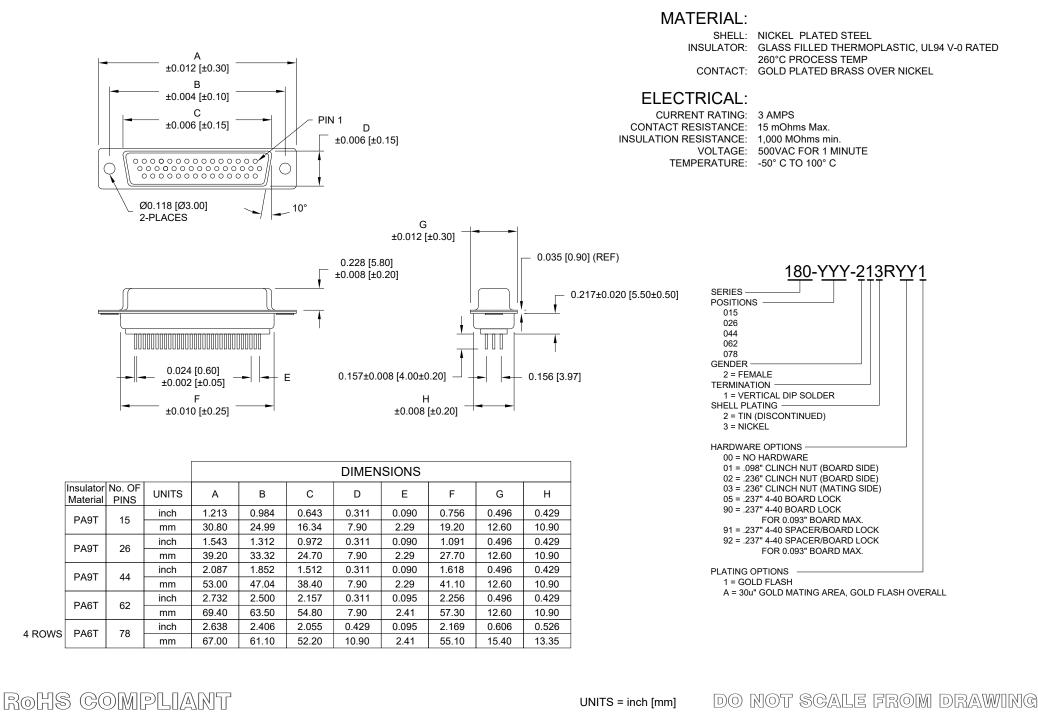
DESCRIPTION: HIGH DENSITY FEMALE - VERTICAL DIP SOLDER



М.

THESE DRAWINGS AND SPECIFICATIONS ARE THE PROPERTY OF NorComp AND SHALL NOT BE REPRODUCED, COPIED OR USED AS THE BASIS FOR THE MANUFACTURE OR SALE OF APPARATUS WITHOUT WRITTEN PERMISSION. DRAWN:

DATE:

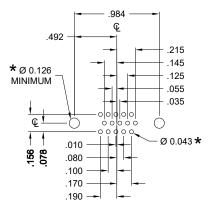
P. JENKINS

09/12/2005

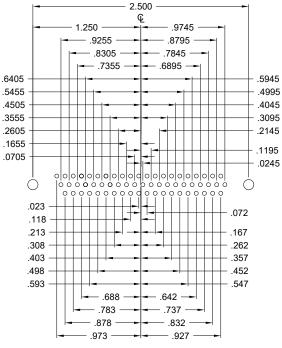
NorComp

OF REV 26 1 3 DWG NO. 180-YYY-213RYY1

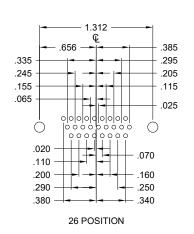
DESCRIPTION: HIGH DENSITY FEMALE - VERTICAL DIP SOLDER

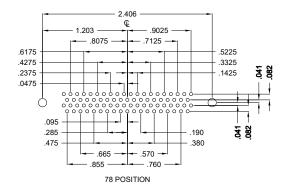


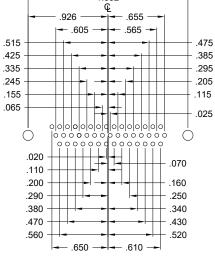




62 POSITION







1.852

44 POSITION

HOLE PATTERN SHOWN ARE FOR FEMALE

★ TYP. SUGGESTED SIZE MAY NOT BE SUITABLE FOR ALL APPLICATIONS

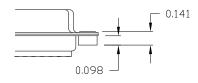
RoHS C	OMPLIANT		UNITS = inch) NOT SC	ALE FROM DRAV	VING
N	THESE DRAWINGS AND SPECIFICATIONS ARE THE PROPERTY OF NorComp AND SHALL NOT BE REPRODUCED, COPIED OR USED AS THE BASIS FOR THE MANUFACTURE OR SALE OF APPARATUS WITHOUT WRITTEN PERMISSION.	DRAWN: P. JENKINS	NorComp	SCALE: NTS	SHEET OF 2 3	REV 26
		DATE: 09/12/2005	NorComp	IP DWG NO. 180-YYY-213RYY1		

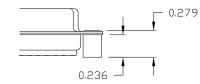
ALL CLINCH-NUTS ARE 4-40 INTERNAL THREADS

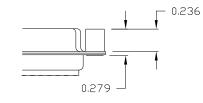
01 0.098" (BOARD SIDE)

02 0.236" (BOARD SIDE)

03 0.236" (MATING SIDE)

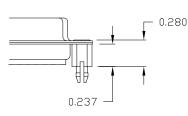


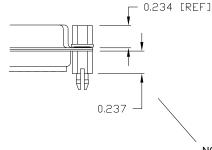




91 0.237" BOARD SIDE

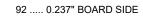
05 0.237" (BOARD SIDE)



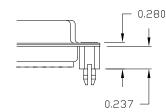


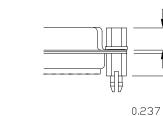
NOTE: 4-40 FEMALE SCREW LOCK IS REMOVABLE

90 0.237" (BOARD SIDE)



0.234 [REF]





NOTE: 90 & 92 OPTION FOR 0.093" MAX. BOARD THICKNESS



RoHS COMPLIANT DO NOT SCALE FROM DRAWING UNITS = inch DRAWN: SCALE: REV SHEET OF THESE DRAWINGS AND SPECIFICATIONS ARE P. JENKINS NorComp 3 THE PROPERTY OF NorComp AND SHALL NOT NTS 3 26 BE REPRODUCED, COPIED OR USED AS THE DWG NO. DATE: BASIS FOR THE MANUFACTURE OR SALE OF 180-YYY-213RYY1 09/12/2005 APPARATUS WITHOUT WRITTEN PERMISSION.