

THESE DRAWINGS AND SPECIFICATIONS ARE THE PROPERTY OF NorComp AND SHALL NOT BE REPRODUCED, COPIED OR USED AS THE BASIS FOR THE MANUFACTURE OR SALE OF APPARATUS WITHOUT WRITTEN PERMISSION. DRAWN: **B. BRIDGES**

DATE:

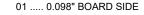
10/27/2017

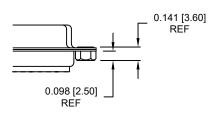


SCALE: SHEET OF **REV** NTS 2 1 3 DWG NO. 180-M78-113RYYY

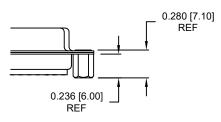
DESCRIPTION: HARDWARE OPTIONS

ALL CLINCH-NUTS ARE 4-40 INTERNAL THREADS

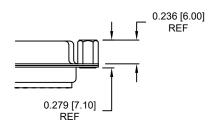




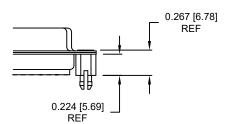
02 0.236" BOARD SIDE



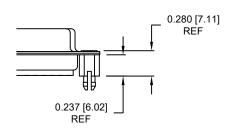
03..... 0.236" MATING SIDE



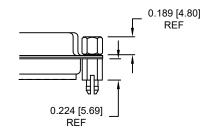
05 0.224" BOARD SIDE



S5 0.237" BOARD SIDE



91 0.224" BOARD SIDE 0.189" MATING SIDE



NOTE: 4-40 FEMALE SCREW LOCK IS REMOVABLE

RoHS



DRAWN: **B. BRIDGES** DATE:

10/27/2017

UNITS = inch [mm]

DO NOT SCALE FROM DRAWING

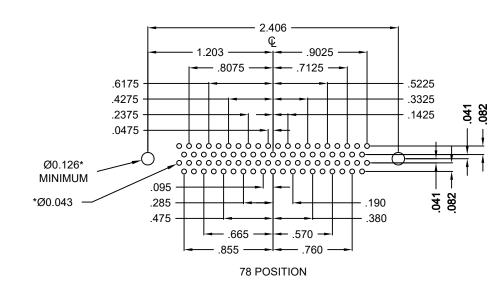
SCALE: SHEET 2 NTS

NorComp DWG NO. 180-M78-113RYYY REV

2

3

DESCRIPTION: PCB LAYOUT - HIGH DENSITY - MACHINED CONTACTS - VERTICAL



* TYP.
SUGGESTED SIZE
MAY NOT BE SUITABLE FOR ALL APPLICATIONS

ROHS COMPLIANT



THESE DRAWINGS AND SPECIFICATIONS ARE THE PROPERTY OF NorComp AND SHALL NOT BE REPRODUCED, COPIED OR USED AS THE BASIS FOR THE MANUFACTURE OR SALE OF APPARATUS WITHOUIT WRITTEN PERMISSION

DRAWN:

B. BRIDGES

DATE:

10/27/2017

UNITS = inch

DO NOT SGALE FROM DRAWING

| SCALE: | SHEET OF | REV

NorComp

)	DWG NO	180-M7	3	
	SCALE: NTS	SHEET 3	OF 3	

2