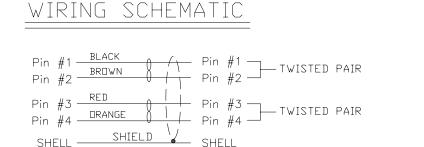


CONNECTOR 1

CONNECTOR 2

- 1. CONNECTOR 1: 854-AX4-103RLS4, MOLDED STRAIGHT HOOD, COLOR BLACK
- 2. CONNECTOR 2: 854-AX4-103RLS4, MOLDED STRAIGHT HOOD, COLOR BLACK
- 3. WIRE: 26AWG, 2 1/2 TWISTED PAIRS, UL20276, FOIL/BRAID/DRAIN SHIELD, COLOR BLACK, 30V
- 4. SHIELDING: 360°
- 5. CABLE DIAMETER: 4.60mm±0.15mm
- 6. PIN DUT :



CCA-000-MYYR189

01 = 1 METER 12.00mm
02 = 2 METERS ±25.00mm
03 = 3 METERS ±25.00mm

**SEE PAGE 3 FOR CABLE SPECIFICATIONS

ROHS COMPLIANT

UNITS = mm

DO NOT SCALE FROM DRAWING



THESE DRAWINGS AND SPECIFICATIONS ARE THE PROPERTY OF NorComp AND SHALL NOT BE REPRODUCED, COPIED OR USED AS THE BASIS FOR THE MANUFACTURE OR SALE OF APPARATUS WITHOUT WRITTEN PERMISSION

DRAWN: DATE: 04-13-15

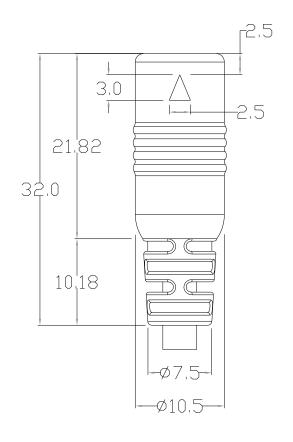
NorComp

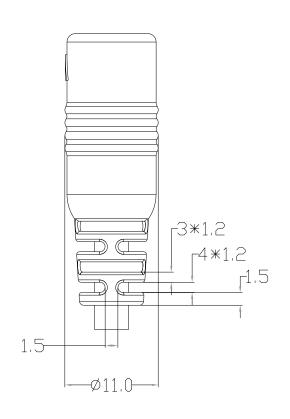
SCALE:	SHEET	OF	
NTS	1	3	

CCA-000-MYYR189

REV

5





RoHS COMPLIANT

UNITS = mm

DO NOT SCALE FROM DRAWING



THESE DRAWINGS AND SPECIFICATIONS ARE THE PROPERTY OF NOrComp AND SHALL NOT BE REPRODUCED, COPIED OR USED AS THE BASIS FOR THE MANUFACTURE OR SALE OF APPARATUS WITHOUT WRITTEN PERMISSION.

RAWN:	DATE:
M. SIGMON	04-13-15

N		rC	, \(\)	m	r
IN	U		·U	Ш	-

SCALE:	SHEET	OF 2	3	REV 5
1110			<u> </u>	9
DWG NO.	CCA-(000-N	1YYR189	

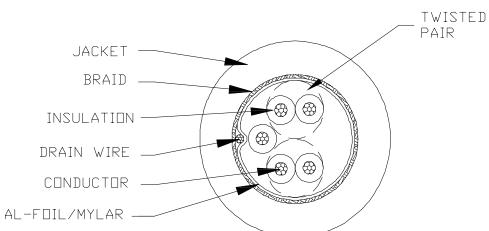
ELECTRICAL CHARACTERISTICS

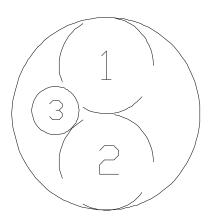
VOLTAGE RATING: 30V TEMPERATURE RATING: 80°C

SPARK TEST: AC-500V/0.15 sec MIN. DIELECTRIC STRENGTH: AC-750V/1 sec MIN.

INSULATION RESISTANCE: SR-PVC: DC-500V 10 MOHM/KM MIN. AT 20°C

CONDUCTOR RESISTANCE: 26AWG-153 OHM/KM MAX, AT 25°C





COLOR CODE

- 1. BLACK * BROWN (P570 & P571)
- 2. RED * ORANGE (P572 & P573)
- 3. YELLOW (574)

DO NOT SCALE FROM DRAWING

NTS



THESE DRAWINGS AND SPECIFICATIONS ARE THE PROPERTY OF NorComp AND SHALL NOT BE REPRODUCED, COPIED OR USED AS THE BASIS FOR THE MANUFACTURE OR SALE OF APPARATUS WITHOUT WRITTEN PERMISSION. DRAWN: M. SIGMON DATE:

04-13-15

NorCom

	SCALE:
\n	1
ıμ	DWG NO

SHEET 3

REV 3

5

G NO. CCA-000-MYYR189