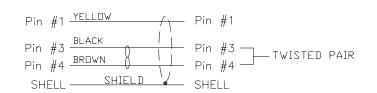


- 1. CONNECTOR 1: 854-AX3-103RLS4, MOLDED STRAIGHT HOOD, COLOR BLACK
- 2. CONNECTOR 2: 854-AX3-103RLS4, MOLDED STRAIGHT HOOD, COLOR BLACK
- 3. WIRE: 26AWG, 2 1/2 TWISTED PAIRS, UL20276, FOIL/BRAID/DRAIN SHIELD, COLOR BLACK, 30V
- 4. SHIELDING : 360°
- 5. CABLE DIAMETER: 4.60mm±0.15mm
- 6. PIN DUT :

WIRING SCHEMATIC



CCA-000-MYYR188

01 = 1 METER ±12.00mm
02 = 2 METERS ±25.00mm
03 = 3 METERS ±25.00mm

**SEE PAGE 3 FOR CABLE SPECIFICATIONS

ROHS COMPLIANT

UNITS = mm

DO NOT SCALE FROM DRAWING



THESE DRAWINGS AND SPECIFICATIONS ARE THE PROPERTY OF NorComp AND SHALL NOT BE REPRODUCED, COPIED OR USED AS THE BASIS FOR THE MANUFACTURE OR SALE OF APPARATUS WITHOUT WRITTEN PERMISSION

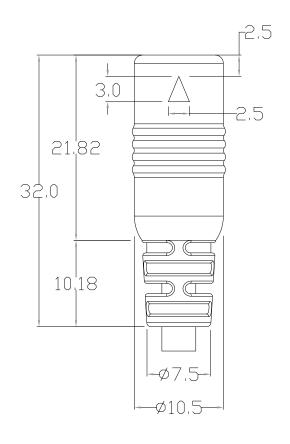
DRAWN: M. SIGMON

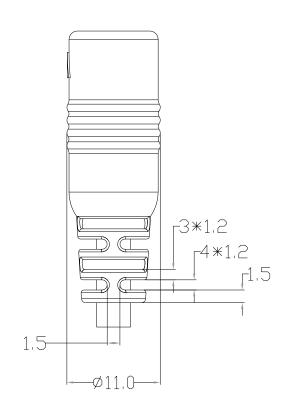
DATE: 04-13-15

NorComp

	SCALE:	
`	NTS	l
)	DWG NO.	

S | SHEET OF | REV | 5 | | S | | S | | S | | S | | S | | S | S | | S | | S | | S | | S | | S | | S | | S | | S | | S | | S | S | | S | | S | | S | | S | | S | | S | | S | | S | | S | | S | S | | S | | S | | S | | S | | S | | S | | S | | S | | S | | S | S | | S | | S | | S | | S | | S | | S | | S | | S | | S | | S | S | | S | | S | | S | | S | | S | | S | | S | | S | | S | | S | S | | S | | S | | S | | S | | S | | S | | S | | S | | S | | S | S | | S | | S | | S | | S | | S | | S | | S | | S | | S | | S | S | | S | | S | | S | | S | | S | | S | | S | | S | | S | | S | S | | S | | S | | S | | S | | S | | S | | S | | S | | S | | S | | S | | S | | S | | S | | S | | S | | S | | S | | S | | S | | S | | S | | S | | S | | S | | S | | S | | S | | S | | S | | S | | S | | S | | S | | S | | S | | S | | S | | S | | S | | S | | S | | S | | S | | S | | S | | S | | S | | S | | S | | S | | S | | S | | S | | S | | S | | S | | S | | S | | S | | S | | S | | S | | S | | S | | S | | S | | S | | S | | S | | S | | S | | S | | S | | S | | S | | S | | S | | S | | S | | S | | S | | S | | S | | S | | S | | S | | S | | S | | S | | S | | S | | S | | S | | S | | S | | S | | S | | S | | S | | S | | S | | S | | S | | S | | S | | S | | S | | S | | S | | S | | S | | S | | S | | S | | S | | S | | S | | S | | S | | S | | S | | S | | S | | S | | S | | S | | S | | S | | S | | S | | S | | S | | S | | S | | S | | S | | S | | S | | S | | S | | S | | S | | S | | S | | S | | S | | S | | S | | S | | S | | S | | S | | S | | S | | S | | S | | S | | S | | S | | S | | S | | S | | S | | S | | S | | S | | S | | S | | S | | S | | S | | S | | S | | S | | S | | S | | S | | S | | S | | S | | S | | S | | S | | S | | S | | S | | S | | S | | S | | S | | S | | S | | S | | S | | S | | S | | S | | S | | S | | S | | S | | S | | S | | S | | S | | S | | S | | S | | S | | S | | S | | S | | S | | S | | S | | S | | S | | S | | S | | S | | S | | S | | S | | S | | S | | S | | S | | S | | S | | S | | S | | S | | S | | S | | S | | S | | S | | S | | S | | S | | S | | S | | S | | S |





RoHS COMPLIANT

UNITS = mm

DO NOT SCALE FROM DRAWING



THESE DRAWINGS AND SPECIFICATIONS ARE THE PROPERTY OF NOrComp AND SHALL NOT BE REPRODUCED, COPIED OR USED AS THE BASIS FOR THE MANUFACTURE OR SALE OF APPARATUS WITHOUT WRITTEN PERMISSION

M. SIGMON	DATE:	04-13-15
IVI. SIGIVION		04-13-13

N	\triangle r	·C	\frown	m	r
IN	lor	C	U	I I	ΙĻ

SCALE: NTS	SHEET 2	OF	3	REV 5
DWG NO.	CCA-0	00-N	1YYR188	

ELECTRICAL CHARACTERISTICS

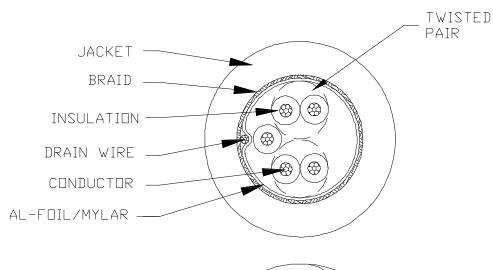
VOLTAGE RATING: 30V TEMPERATURE RATING: 80°C

SPARK TEST: AC-500V/0.15 sec MIN.

DIELECTRIC STRENGTH: AC-750V/1 sec MIN.

INSULATION RESISTANCE: SR-PVC: DC-500V 10 MOHM/KM MIN. AT 20°C

CONDUCTOR RESISTANCE: 26AWG-153 OHM/KM MAX. AT 25°C



COLOR CODE

- 1. BLACK * BROWN (P570 & P571)
- 2. RED * ORANGE (P572 & P573)
- 3. YELLDW (574)

ROHS COMPLIANT

DO NOT SCALE FROM DRAWING



THESE DRAWINGS AND SPECIFICATIONS ARE THE PROPERTY OF NorComp AND SHALL NOT BE REPRODUCED, COPIED OR USED AS THE BASIS FOR THE MANUFACTURE OR SALE OF APPARATUS WITHOUT WRITTEN PERMISSION.

DRAWN: M. SIGMON DATE: 04-13-15

NorComp

	SCALE:	
n	NTS	
\mathbf{p}	DWG NO.	

SHEET OF 3 3

CCA-000-MYYR188

REV