

- 1. CONNECTOR 1: 850-003-203RSS4, MOLDED STRAIGHT HOOD, COLOR BLACK
- 2. CONNECTOR 2: 850-003-203RSS4, MOLDED STRAIGHT HOOD, COLOR BLACK
- 3. WIRE: 28AWG, 2 TWISTED PAIRS, UL20276, FOIL/BRAID/DRAIN WIRE SHIELD, COLOR BLACK, 30V
- 4. CABLE DIAMETER: 3.70mm±0.15
- 5. PIN DUT :



**SEE PAGE 3 FOR CABLE SPECIFICATIONS

ROHS COMPLIANT

UNITS = mm

DO NOT SCALE FROM DRAWING



THE PROPERTY OF NorComp AND SHALL NOT BE REPRODUCED, COPIED OR USED AS THE BASIS FOR THE MANUFACTURE OR SALE OF APPARATUS WITHOUT WRITTEN PERMISSION

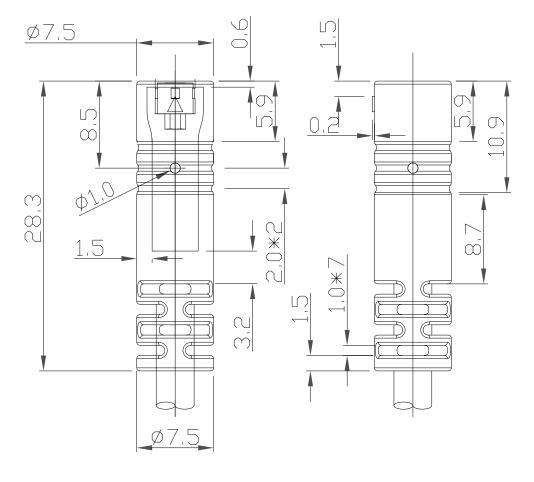
DRAWN:	DATE:
M. SIGMON	09-25-15

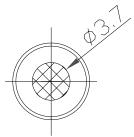
NorComp

 				. 00
SCALE:	SHEET	OF		
NTS		1	3	

CCA-000-MYYR234

REV





ROHS COMPLIANT

UNITS = mm

DO NOT SCALE FROM DRAWING



THESE DRAWINGS AND SPECIFICATIONS ARE THE PROPERTY OF NorComp AND SHALL NOT BE REPRODUCED, COPIED OR USED AS THE BASIS FOR THE MANUFACTURE OR SALE OF ADDAPATIS WITHOUT WRITTEN DEPMISSION.

DRAWN:
M. SIGMON

DATE: 09-25-15

NorComp

				00000	
SCALE:	SHEET		OF		
NTS		2		3	

CCA-000-MYYR234

REV

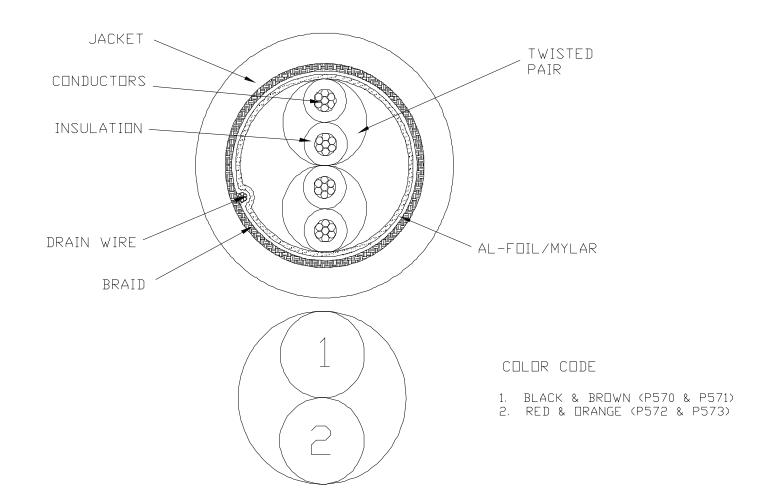
ELECTRICAL CHARACTERISTICS

VOLTAGE RATING: 30V TEMPERATURE RATING: 80°C

SPARK TEST: AC-500V/0.15 sec MIN.
DIELECTRIC STRENGTH: AC-750V/1 sec MIN.

INSULATION RESISTANCE: SR-PVC: DC-500V 10 MOHM/KM MIN. AT 20°C

CONDUCTOR RESISTANCE: 28AWG-244 OHM/KM MAX. AT 25°C



ROHS COMPLIANT

UNITS = mm

DO NOT SCALE FROM DRAWING



THESE DRAWINGS AND SPECIFICATIONS ARE THE PROPERTY OF NorComp AND SHALL NOT BE REPRODUCED, COPIED OR USED AS THE BASIS FOR THE MANUFACTURE OR SALE OF APPARATUS WITHOUT WRITTEN PERMISSION.

DRAWN: M. SIGMON

DATE: 09-25-15

NorComp

n	SCALE: NTS
	DWG NO.

SHEET 3

OF REV 3

CCA-000-MYYR234