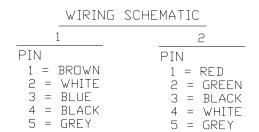


\*\*SEE PAGE 2 FOR CONNECTOR DETAILS



FPM12A05IYYDR0Y -01 = WIRING SCHEMATIC 102 = WIRING SCHEMATIC 2 INCHES-LENGTH EX: 06 = 6 INCHES 12 = 12 INCHES

> Full stainless steel variant successfully passes 96-hour salt spray testing per ASTM B117

NOTE: PACKAGED 10 PER BAG



THESE DRAWINGS AND SPECIFICATIONS ARE THE PROPERTY OF NorComp AND SHALL NOT BE REPRODUCED, COPIED OR USED AS THE

G. BROWN

DATE: 01/23/2019

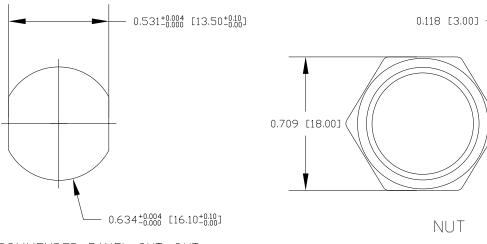
DO NOT SCALE FROM DRAWING UNITS = "as indicated"



	 			_	_
SCALE:	SHEET		OF		REV
	ی کاکا	- IUI G			

FPM12A05IYYDR0Y

### DESCRIPTION: M12 5 POSITION STAINLESS STEEL FEMALE PIGTAIL



#### SPECIFICATIONS:

MATERIALS:

HOUSING: PBT, UL94 V-0, BLACK
CONTACTS: 10µ"GOLD PLATED BRASS
NUT: 316 STAINLESS STEEL
SHELL: 316 STAINLESS STEEL

ORING: EPDM, BLACK

**ELECTRICAL**:

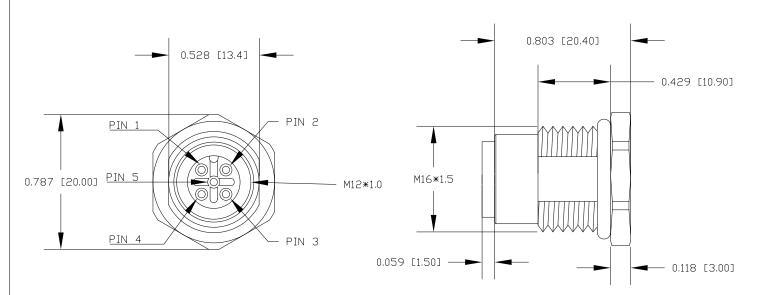
RATED CURRENT: 4A RATED VOLTAGE: 60V

INSULATION RESISTANCE: 100 MOhms MIN. CONTACT RESISTANCE: 10 mOhms MAX.

**ENVIRONMENT:** 

OPERATING TEMPERATURE: -40°C TO +85°C WATER PROOF: IP67 / IP68

## RECOMMENDED PANEL CUT-OUT



# RoHS COMPLIANT



THESE DRAWINGS AND SPECIFICATIONS ARE THE PROPERTY OF NOrComp AND SHALL NOT BE REPRODUCED, COPIED OR USED AS THE BASIS FOR THE MANUFACTURE OR SALE OF APPARATUS WITHOUT WRITTEN PERMISSION.

DRAWN:

G. BROWN

DATE: 01/23/2019

UNITS = inch [mm]

DO NOT SCALE FROM DRAWING



M16×1.50

SCALE:	SHEET	OF	
NTS	2	2	

FPM12A05IYYDR0Y

REV

3