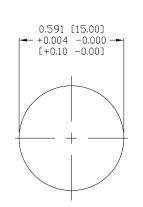
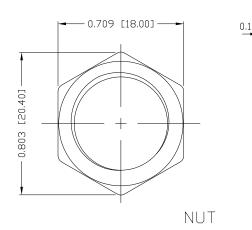
### DESCRIPTION: M12 FEMALE - RIGHT ANGLE - 5 POS.



PANEL CUTOUT



# 0.118 [3.00]

# SPECIFICATIONS:

## MATERIALS:

NUT:

SHELL:

ORING:

HOUSING: PBT, UL94 V-0, BLACK CONTACTS: GOLD PLATED BRASS (SEE P/N KEY BELOW) (SEE P/N KEY BELOW) (SEE P/N KEY BELOW) EPDM, BLACK

# ELECTRICAL:

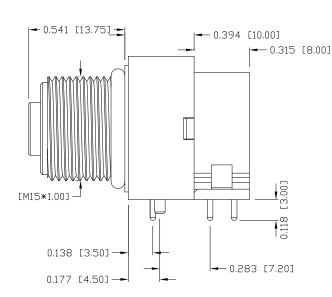
RATED CURRENT: 4A RATED VOLTAGE: 60V INSULATION RESISTANCE: 100 MOhms MIN. CONTACT RESISTANCE: 10 mOhms MAX.

### ENVIRONMENT:

OPERATING TEMPERATURE: -40°C TO +85°C IP67 WATER PROOF:

# 0.807 [20.50] PIN 2 PIN 1 PIN 5 [20.50] 0.807 PIN 4 PIN 3 [2.00] 0.079 - 0.059 [1.50]

- 0.591 [15.00] --



Full stainless steel variant successfully passes 96-hour salt spray testing per ASTM B117

# RoHS COMPLIANT



THESE DRAWINGS AND SPECIFICATIONS ARE THE PROPERTY OF NorComp AND SHALL NOT BE REPRODUCED, COPIED OR USED AS THE BASIS FOR THE MANUFACTURE OR SALE OF APPARATUS WITHOUT WRITTEN PERMISSION.

# DRAWN: M. SIGMON DATE: 03/07/2016

### DO NOT SCALE FROM DRAWING UNITS = inch[mm] REV SCALE: SHEET OF NorComp 5 NTS 1 1 DWG NO. 861-005-213R00Y

# 861-005-213R00Y

= BRASS/NICKEL SHELL & NUT 3 = STAINLESS STEEL SHELL & NUT 2 1 = GOLD FLASH - $4 = 10 \mu'' \text{GOLD}$ 

