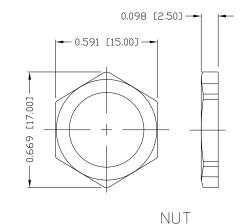
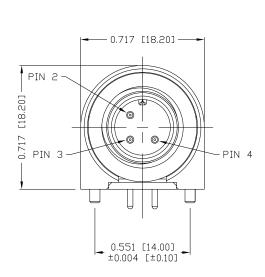
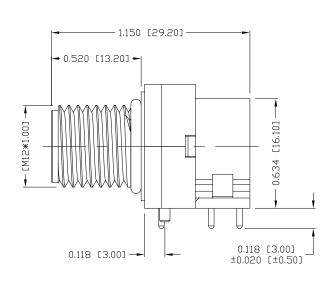
DESCRIPTION: M12 // M // 3P // PANEL REAR RIGHT ANGLE PCB MOUNT

Ø0.472 [Ø12.00] +0.004 -0.000 [+0.100-0.00]

PANEL CUTOUT







SPECIFICATIONS:

MATERIALS:

HOUSING:

PBT, UL94 V-0, BLACK **GOLD PLATED BRASS**

CONTACTS:

(SEE P/N KEY BELOW) **NICKEL PLATED BRASS**

NUT: SHELL:

NICKEL PLATED BRASS

ORING:

EPDM, BLACK

ELECTRICAL:

RATED CURRENT: 4A RATED VOLTAGE: 250V

INSULATION RESISTANCE: 100 MOhms MIN. CONTACT RESISTANCE: 10 mOhms MAX.

ENVIRONMENT:

OPERATING TEMPERATURE: -40°C TO +85°C

IP67

WATER PROOF:

NORCOMP MATING PART NUMBERS:

858-003-203RKT4*

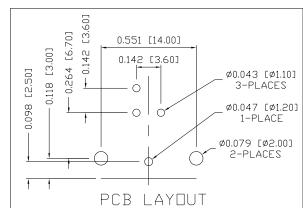
858-003-203RLS4* 858-003-203RSU4*

*Also all material and contact plating variants

861-003-113R00Y

3 = BRASS/NICKEL SHELL & NUT = STAINLESS STEEL SHELL & NUT 1 = GOLD FLASH-

4 = 10u'' GDLD



ROHS COMPLIANT

THESE DRAWINGS AND SPECIFICATIONS ARE THE PROPERTY OF NorComp AND SHALL NOT BE REPRODUCED, COPIED OR USED AS THE BASIS FOR THE MANUFACTURE OR SALE OF APPARATUS WITHOUT WRITTEN PERMISSION.

DRAWN: M. SIGMON

DATE:

03/07/2016

UNITS = inch [mm]

NorComp

DO NOT SCALE FROM DRAWING

SCALE: SHEET OF REV NTS 3 1 DWG NO. 861-003-113R00Y